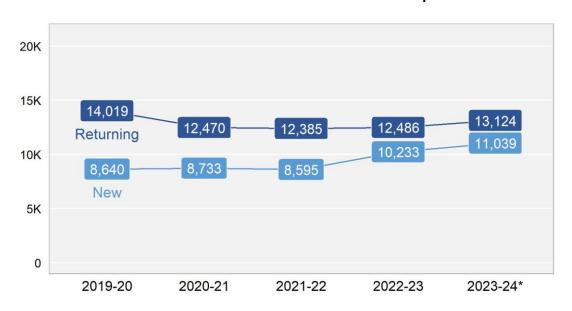
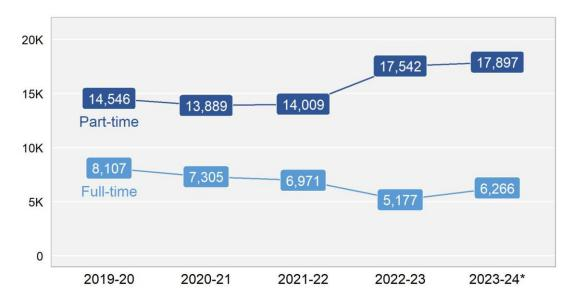
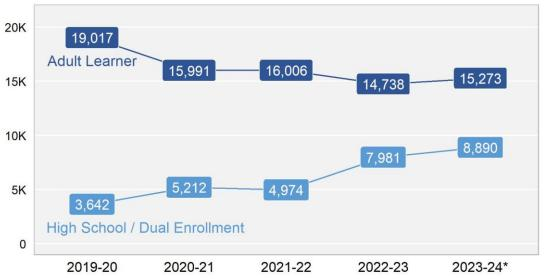
Unduplicated Student Headcount by Fiscal Year





Total 22,659 21,203 20,980 22,719 24,163 19-20 20-21 21-22 22-23 23-24*

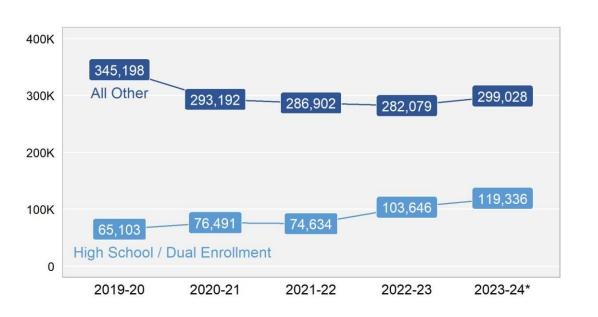
24
Average age of MCC credit students

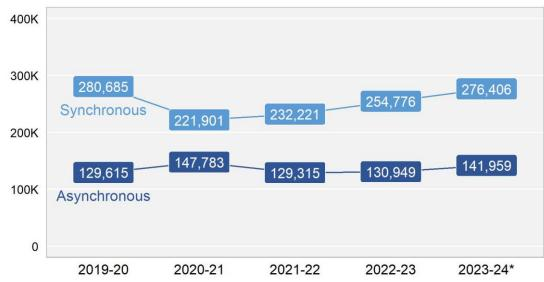




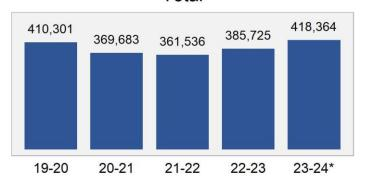
*Note: 2023-24 data shown here is unaudited. Fiscal Year 2023-24 = 7/1/2023 – 6/30/2024

Total Credit Hours by Fiscal Year





Total



Note: Synchronous includes in-person and remote courses; Asynchronous includes online courses.

*Note: 2023-24 data shown here is unaudited. Fiscal Year 2023-24 = 7/1/2023 – 6/30/2024

